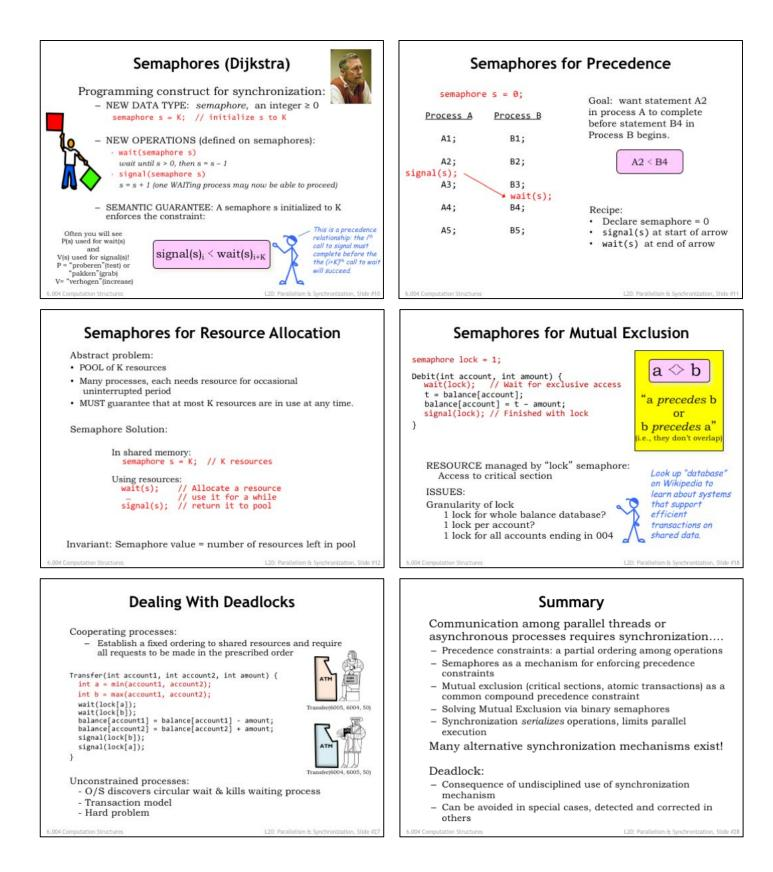
Computation Structures

Synchronization Worksheet



Problem 1.

Schro Dinger has a company that produces pairs of entangled particles, which are then packaged and sent to manufacturers of quantum computers. Since it's a complicated process, there are multiple machines that produce particle pairs; each machine runs the Producer code shown below.

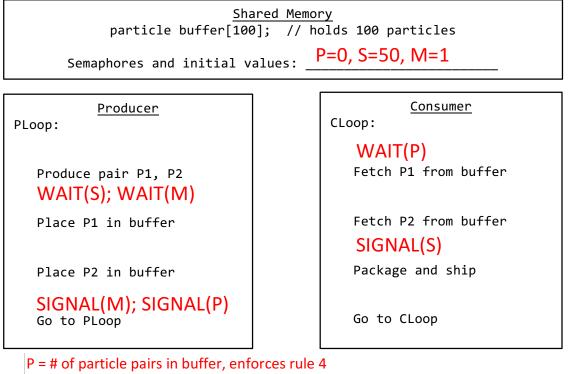
The completed particle pairs are placed in the particle buffer, where they take up 2 of the buffer locations. There's a single packaging machine that takes a particle pair from the particle buffer and prepares it for shipment; the packing machine runs the Consumer code shown below.

To prevent any violations of the boundary conditions the following rules must be followed:

- 1. A production machine can only place a particle pair in the buffer if there are two spaces available.
- 2. The particle pair must be stored in consecutive buffer locations, i.e., a particle from some other production machine can't appear between the particles that make up the pair.
- 3. The capacity of the buffer (100 particles, or 50 particle pairs) can't be exceeded.
- 4. The packaging machine breaks if it accesses the buffer and finds it empty it should only proceed when there are at least two particles in the buffer.

Schro has heard of semaphores but is unsure how to use them to ensure the rules are followed.

- Please insert the appropriate semaphores, WAITs, and SIGNALs into the Producer and Consumer code to ensure correct operation and to prevent deadlock.
- Be sure to indicate initial values for any semaphores you use.
- Remember: there are multiple producers and a single consumer!
- For full credit, use a minimum number of semaphores and don't introduce unnecessary precedence constraints.



S = # of pair spaces in buffer, enforces rules 1 and 3

M = mutual exclusion lock, enforces rule 2 (when there are multiple producers)

Problem 2.

The following three processes are run on a shared processor. They can coordinate their execution via shared semaphores that respond to the standard signal(S) and wait(S) procedures. Their intent is to print the word HELLO. Assume that execution may switch between any of the three processes at any point in time.

Process 1	Process 2	Process 3
Loop1: print("H") print("E") goto Loop1	Loop2: print("L") goto Loop2	Loop3: print("O") goto Loop3

(A) Assuming that no semaphores are being used, for each of the following sequences of characters, specify whether or not this system could produce that output.

Semaphores: a = 1; b = 0; c = 0;

LEHO (YES/NO): <u>No</u> HLOE (YES/NO): <u>Yes</u> LOL (YES/NO): <u>Yes</u>

(B) You would like to ensure that only the sequence HELLO can be printed and that it will be printed exactly once. Add any missing wait(S) and signal(S) calls to the code below (where S is one of a, b or c) to ensure that the three processes can only print HELLO exactly once. Remember to specify the **initial value** for each of your semaphores. *Recall that semaphores cannot be initialized to negative numbers*.

Problem 3.

The following pair of processes share the variable counter, which has been given an initial value of 10 before execution of either process begins:

Process A	Process B
… A1: LD(counter,R0) ADDC(R0,1,R0) A2: ST(R0,counter)	… B1: LD(counter,R0) ADDC(R0,2,R0) B2: ST(R0,counter)

(A) If Processes A and B are run on a timesharing system, there are six possible orders in which the LD and ST instructions might be executed. For each of the orderings, please give the final value of the counter variable.

A1 A2 B1 B2: counter = <u>13</u>	B1 A1 B2 A2: counter = <u>11</u>
A1 B1 A2 B2: counter = <u>12</u>	B1 A1 A2 B2: counter = <u>12</u>
A1 B1 B2 A2: counter = <u>11</u>	B1 B2 A1 A2: counter = <u>13</u>

In the following two questions you are asked to modify the original programs for processes A and B by adding the minimum number of semaphores and signal and wait operations to guarantee that the final result of executing the two processes will be a specific value for counter. Give the initial values for every semaphore you introduce. For full credit, your solution should allow *all* execution orders that result in the required value.

(B) Add semaphores (with initial values) so that the final value of counter is 12.

Semaphores: X=0, Y=0	
Process A	Process B
… A1: LD(counter,R0)	 B1: LD(counter,R0)
ADDC(R0,1,R0) wait(x) A2: ST(R0,counter)	ADDC(R0,2,R0) signal(x); wait(y) B2: ST(R0,counter)
<pre>m signal(y)</pre>	

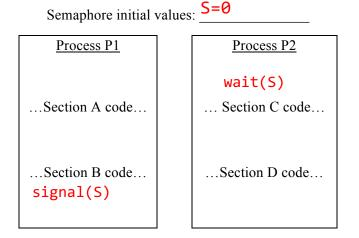
(C) Add semaphores (with initial values), so that the final value of counter is **not** 13.

Semaphores: X=0, Y=0	
Process A	Process B
 A1: LD(counter,R0) signal(x) ADDC(R0,1,R0) wait(y)	 B1: LD(counter,R0) signal(y) ADDC(R0,2,R0) wait(x)
A2: ST(R0,counter)	B2: ST(R0,counter)

Problem 4.

P1 and P2 are processes that run concurrently. P1 has two sections of code where section A is followed by section B. Similarly, P2 has two sections: C followed by D. Within each process execution proceeds sequentially, so we are guaranteed that $A \leq B$, i.e., A precedes B. Similarly, we know that $C \leq D$. There is no looping; each process runs exactly once. You will be asked to add semaphores to the programs – you may need to use more than one semaphore. Please give the initial values of any semaphores you use. For full credit use a minimum number of semaphores and don't introduce any unnecessary precedence constraints.

(A) Please add WAIT(...) and SIGNAL(...) statements as needed in the spaces below so that the precedence constraint B ≤ C is satisfied, i.e., execution of P1 finishes before execution of P2 begins.



Add WAIT and SIGNAL statements so that $B \leq C$

(B) Please add WAIT(...) and SIGNAL(...) statements as needed in the spaces below so that D ≤ A or B ≤ C, i.e., executions of P1 and P2 cannot overlap, but are allowed to occur in either order.

Add WAIT and SIGNAL statements so that $D \leq A$ or $B \leq C$

 Semaphore initial values:
 M=1

 Process P1
 Process P2

 wait(M)
 wait(M)

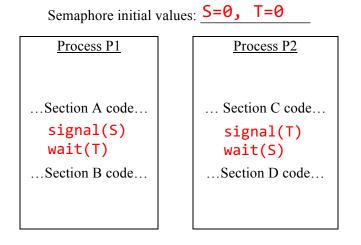
 ...Section A code...
 Section C code...

 ...Section B code...
 ...Section D code...

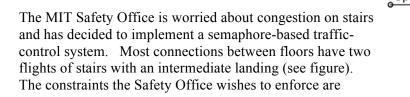
 signal(M)
 signal(M)

(C) Please add WAIT(...) and SIGNAL(...) statements as needed in the spaces below so that A ≤ D and C ≤ B, i.e., the first section (A and C) of **both** processes completes execution before the second section (B or D) of **either** process begins execution.

Add WAIT and SIGNAL statements so that A \preceq D and C \preceq B



Problem 5.



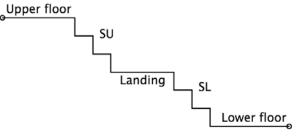


- A maximum of 3 persons on a landing
- As a few traffic constraints as possible
- No deadlock (a particular concern if there's bidirectional travel)

Assume stair traffic is unidirectional: once on a flight of stairs, people continue up or down until they've reached their destination floor (no backing up!), although they may pause at the landing.

There are three semaphores: they control the upper flight of stairs (SU), the landing (L), and the lower flight of stairs (SL). Please provide appropriate initial values for these semaphores and add the necessary wait() and signal() calls to the Down() and Up() procedures below. Note that the Down() and Up() routines will be executed by many students simultaneously and the semaphores are the only way their code has of interacting with other instances of the Down() and Up() routines. To get full credit your code must avoid deadlock and enforce the stair and landing occupancy constraints. **Hint**: for half credit, implement a solution where only 1 person at time is in-between floors (but be careful of deadlock here too!).

// Semaphores shared by all stud semaphore SU = $\frac{1}{1}$, SL = $\frac{1}{1}$	
<pre>// code for going downstairs Down() { wait(L) wait(SU) Enter SU;</pre>	<pre>// code for going upstairs Up() { wait(L) wait(SL) Enter SL;</pre>
Exit SU/enter landing; signal(SU) wait(SL) Exit landing/enter SL; signal(L) Exit SL; signal(SL)	Exit SL/enter landing; signal(SL) wait(SU) Exit landing/enter SU; signal(L) Exit SU; signal(SU)
}	}



Problem 6.

(A) Semaphore S is used to implement mutual exclusion on accesses to a shared buffer. No other semaphores are used. What should its initial value be? A value of 1 for S allows at most one WAIT to

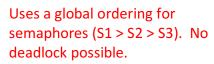
succeed – others will stall until first one SIGNALs. This implements mutual exclusion.

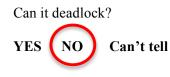
Initial value for S: 1

(B) Indicate whether each of the following sets of semaphore-synchronized processes can deadlock. The last two cases are variants of the first one; differences are underlined.

Circle answers below

Initial semaphore	values: s1 = 1,	s2 = 1, s3 = 1
P1:	P2:	P3:
wait(s1);	wait(s2);	wait(s1);
wait(s2);	wait(s3);	wait(s2);
<pre>print("1");</pre>	print("2");	wait(s3);
<pre>signal(s2);</pre>	<pre>signal(s3);</pre>	<pre>print("3");</pre>
<pre>signal(s1);</pre>	<pre>signal(s2);</pre>	<pre>signal(s3);</pre>
		<pre>signal(s2);</pre>
		<pre>signal(s1);</pre>





Initial semaphore	<pre>values: s1 = 1,</pre>	s2 = 1, s3 = 1
P1:	P2:	P3:
wait(s1);	wait(s2);	wait(s2);
wait(s2);	wait(s3);	wait(s3);
print("1");	print("2");	wait(s1);
<pre>signal(s2);</pre>	<pre>signal(s3);</pre>	<pre>print("3");</pre>
<pre>signal(s1);</pre>	<pre>signal(s2);</pre>	<pre>signal(s1);</pre>
		<pre>signal(s3);</pre>
		<pre>signal(s2);</pre>

Deadlock scenario:
P1 holds S1, waiting on S2
P3 holds S2, waiting on S1

Can it deadlock?



Can't tell

<pre>wait(s1); wait(s2); wait(s2); wait(s2); wait(s3); wait(s3); print("1"); print("2"); wait(s1); signal(s2); signal(s3); print("3"); signal(s1); signal(s2); signal(s1); signal(s3);</pre>
signal(s3); signal(s2);

Now both WAIT(S1) statements will succeed.

Can it deadlock?



MIT OpenCourseWare https://ocw.mit.edu/

6.004 Computation Structures Spring 2017

For information about citing these materials or our Terms of Use, visit: <u>https://ocw.mit.edu/terms</u>.