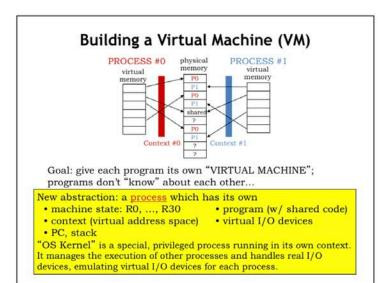
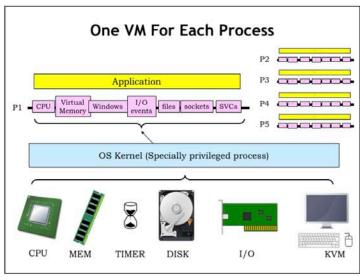
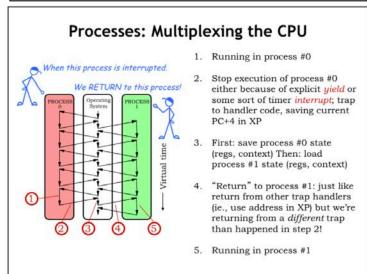
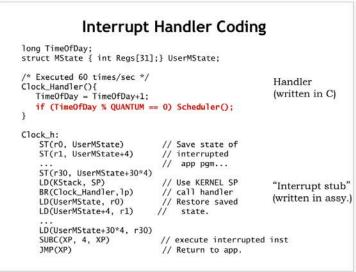
Computation Structures

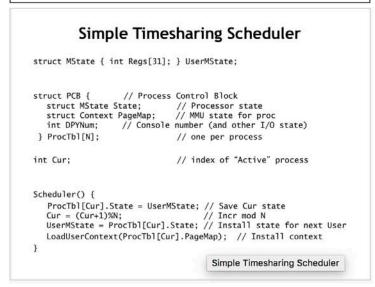
Virtualizing the Processor Worksheet

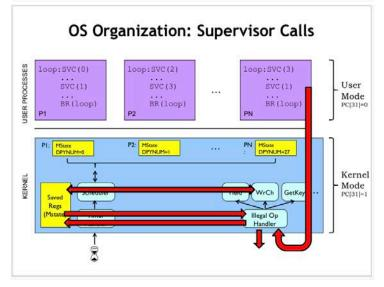












Problem 1.

In lecture we arrived at the following implementation for the ReadKey supervisor call, which waits until there is a character available in the keyboard buffer, then returns it to the user in R0. Three lines in the handler have been labeled [A], [B], and [C].

```
ReadKey_h() {
    int kbdnum = ProcTbl[Cur].DPYNum;
    if (BufferEmpty(kbdnum)) {

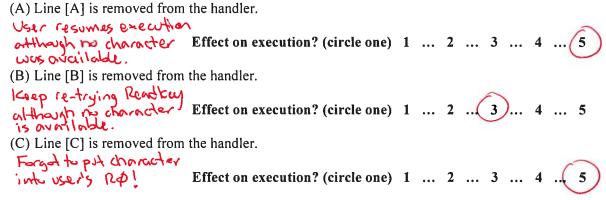
[A]    User.Regs[XP] = User.Regs[XP]-4;

[B]    Scheduler();
    } else {

[C]    User.Regs[0] = ReadInputBuffer(kbdnum);
    }
}
```

Below we'll consider the effect of removing each labeled line in turn. **Please choose one** of the following as the best characterization of the effect of removing the line:

- 1. Execution appears to halt as there is now a loop in Kernel mode.
- 2. Both the requesting process and other processes run as before.
- 3. The requesting process runs as before; other processes receive a smaller percentage of the CPU time.
- 4. The requesting process runs as before; other processes receive a larger percentage of the CPU time.
- 5. The requesting process receives an incorrect character.



(D) A summer intern decides that if a process is waiting for a character it should be scheduled for execution half as often, so he adds a second call to Scheduler(), i.e., he duplicates line [B]. Briefly describe the actual effect of this change. To be concrete assume there are N processes and that it's process 0 that executes the ReadKey SVC.

```
Process #1 is never scheduled while Brief description
Process #0 is waiting for a character.
```

Problem 2.

A Beta running the OS from lab 8 is running two processes:

```
// Process 0:
                                  // Process 1:
                                  P1: ADDC(R0, 1, R0)
P0:
      GetKey()
       WrCh() <
      BR(PO) XPalmays points BR(PI)
here when execution (esumes.
```

You type a few characters and see them echoed.

(A) What can you say about the value in the XP register on return from the **GetKey()** SVC?

It may have different values on consecutive returns: TRUE (FALSE

Since the last statement is true, all the other statements

It always has a high-order 0 bit: TRUE

FALSE

It is always a multiple of 4: TRUE FALSE

It always has the value P0+4: TRUE FALSE

You notice that Process 1 increments R0, whose value increases at some fairly constant rate R increments/second. You experiment with several changes below, not typing but monitoring the rate at which the count in Process 1's R0 increases. For each of the experiments below, you are asked to estimate its effect on the R0 counting rate, relative to R; choose among

+LOTS: the rate increases considerably, e.g., twice **R**.

SAME: the rate is about the same as **R**

-LOTS: the rate is much lower, e.g., R/2 or lower.

(B) As an experiment, you eliminate Process 0 (so that only Process 1 is running). How does the rate of increase of Process 1's R0 change? Assume the scheduler time slice for each process is long compared to one iteration of either loop.

Put usually calls scheduler (mostly more) there's no character to return). So running Circle one: +LOTS RD takes very littletime.

SAME

-LOTS

You restore both processes and eliminate the Scheduler() call invoked by the GetKey() SVC when no character is ready to be returned.

- (C) How does this effect the rate at which R0 increases, relative to the original counting rate R2 PA keeps laping, calling Getkey. Circle one: +LOTS SAME (
- (D) Again running both Process 0 and Process 1, you now replace the single Scheduler() call invoked by GetKey() by two consecutive Scheduler() calls. How does the rate at which Process 1 counts change, relative to the original rate **R**?

See 1(D)!

Circle one: +LOTS SAME (

-LOTS

Problem 3.

Real Virtuality, Inc. markets three different computers, each with its own operating system. The systems are:

Model A: A timeshared Beta system whose OS kernel is uninterruptable.

Model B: A timeshared Beta system which enables device interrupts during handling of SVC traps.

Model C: A single-process (not timeshared) system which runs dedicated application code.

Each system runs an operating system that supports concurrent I/O on several devices, including an operator's console with a keyboard. Les N. Dowd, RVI's newly-hired OS expert, is in a jam: he has dropped the shoebox containing the master copies of OS source for all three systems. Unfortunately, three disks containing handlers for the ReadKey SVC trap, which reads and returns the ASCII code for the next key struck on the keyboard, have gotten confused. Of course, they are unlabeled, and Les isn't sure which handler goes into the OS for which machine. The handler sources are

```
/* VERSION R1 *
ReadCh_h() {
                                        /* Has a key been typed?
  if (BufferEmpty(0))
    User->Regs[XP] = User->Regs[XP]-4; /* Nope, wait.
    User->Regs[0] = ReadInputBuffer(0); /* Yup, return it. */
}
ReadCh h() {
  int kbdnum=ProcTbl[Cur].KbdNum;
  while (BufferEmpty(kbdnum));
                                        /* Wait for a key to be hit*/
  User->Regs[0] = ReadInputBuffer(kbdnum); /*...then return it. */
ReadCh h() {
                                        /* VERSION R3 */
  int kbdnum=ProcTbl[Cur].KbdNum;
  if (BufferEmpty(kbdnum)) {
                                        /* Has a key been typed? */
    User->Regs[XP] = User->Regs[XP]-4; /* Nope, wait. */
    Scheduler();
  } else
    User->Regs[0] = ReadInputBuffer(kbdnum);
                                              /* Yup, return it. */
```

(A) Show that you're cleverer than Les by figuring out which handler goes with each OS, i.e., for each operating system (A, B and C) indicate the proper handler (R1, R2 or R3).

```
Model A goes with handler (circle one): R1 ... R2 ... R3

Model B goes with handler (circle one): R1 ... R2 ... R3

Model C goes with handler (circle one): R1 ... R2 ... R3
```

But Les isn't that smart. In order to figure out which handler code goes with each OS version, Les makes copies of each disk and distributes them as "updates" to beta-test teams for each OS. Les figures that if each handler version is tried by some beta tester in each OS, the comments of the testers will allow him to determine the proper OS for each handler.

Les sends out the alleged source code updates, routing each handler source to testers for each OS. In response, he gets a barrage of complaints from many of the testers. Of course, he's forgotten which disk he sent to each tester. He asks your help to figure out which combination of system and hander causes each of the complaints.

For each complaint below, explain which handler and which OS the complainer is trying to use.

(B) Complaint: "I get compile-time errors; Scheduler and ProcTbl are undefined!"

User has handler ^{R3} on system ^C

(C) Complaint: "Hey, now the system always reads everybody's input from keyboard 0. Besides that, it seems to waste a lot more CPU cycles than it used to."

User has handler on system A

(D) (Complaint: "Neat, the new system seems to work fine. It even seems to waste less CPU time than it used to!"

User has handler on system B

Problem 4.

The Yield() SVC can be used in user-mode programs on a time-sharing system to give up the remainder of their current time slice. The kernel implementation of the Yield simply calls the kernel Scheduler() routine to choose another process to execute. When the yielding process is next scheduled, user-mode execution resumes with the instruction following the Yield() SVC.

Complete the code for the handler for a new SVC, YieldN(), which expects a numeric value, N, in the user's R0 and behaves as if the user program had contained N consecutive Yield() SVCs. When execution resumes following the completion YieldN(), R0 should contain 0.

```
YieldN_h() {
      if (User.Regs[0] > 0) {
            User. Regs[2] -= 1; // decrement count
User. Regs[xr] -= 4; // arrange to re-execute SVC
Scheduler 1); // yield to next process
      } else {
            User, Regs [0]=0; // [optional] final value for Rb
      }
}
```

Problem 5.

BetaSoft, Inc, the leading provider of Beta OS software, sells an operating system for the Beta similar to that described in lecture. It uses a simple round-robin scheduler, and has no virtual memory -- all processes share a single address space with the kernel, much like the OS of lab 8. The OS timeshares the Beta CPU among N processes using a simple, familiar scheduler shown below.

Several of Betasoft's customers use the Beta for long, compute-bound applications, and have asked for a tool to help them find where their programs are spending most of their time. To accommodate these requests, BetaSoft has implemented a supervisor call, **SamplePC**, which allows a diagnostic program running in one process to sample the values in the PC of another. Betasoft proposes to write such a program, called a profiler, that takes many samples of PC values from a running program and produces a revealing histogram.

The SamplePC SVC takes a process number p in R0, and returns in R1 the value currently in the program counter of process p. The C portion of the SVC handler is given below:

(A) Give the missing code fragment shown above as ???.

```
Usec. Legs [1] (write missing fragment of C code)
```

BetaSoft writes a simple profiler using the above SVC and uses it to measure a compute-bound process consisting of a single 10000-instruction loop. Noticing a surprisingly large number of repeated values in the sampled PC data, they cleverly deduce that their profiler is making many **SamplePC** calls during each time quanta for which the profiling process is scheduled,

returning redundant samples from the process being measured.

(B) Suggest a simple change to the **SamplePC** h code that eliminates the observed problem. Be specific.

add Scheduler() call

(Describe simple modification to SamplePC h code)

BetaSoft ignores your solution (keeping the original SamplePC h code), arguing that they'll just collect enough samples that the redundant values won't affect the histogram significantly. They produce a working profiler program that takes many samples of another process's PC and produces a histogram showing code "hot spots". Although the profiler proves useful on computeintensive application code, BetaSoft tries running it on a simple echo loop running in a process:

```
| echo loop, as a test for profiler tool:
.=0x100
                      | Test program starts at hex 100
loop: GetKey()
                      | SVC: read char into R0
       WrCh() | SVC: type char from R0 BR(loop) | ... and keep doing it!
```

(C) When run on the above process, what does the profiler report as the most common value of the PC? Answer "None" if you can't tell.

Often-reported PC value, or "None": 0x

The final BetaSoft profiler program itself is mostly a big loop, consisting of a single SamplePC SVC instruction located at 0x1000, plus lots of compute-intensive additional code to appropriately format the collected data and write it into a file. Out of curiosity, BetaSoft engineers run the profiler in process 0, and ask it to generate a histogram of sampled PC values for process 0 itself.

- (D) Which of the following best summaries their findings?
 - (1) All of the sampled PC values point to kernel OS code.
 - (2) The sampled PC is always **0x1004**.
 - (3) The SamplePC call never returns.
 - (4) None of the above.

SamplePC returns XP saved in the process table, which is only updated at the call user. MState. User. MState. to Scheduler when swithing to next process.

Give number of best answer: 4

MIT OpenCourseWare https://ocw.mit.edu/

6.004 Computation Structures Spring 2017

For information about citing these materials or our Terms of Use, visit: https://ocw.mit.edu/terms.